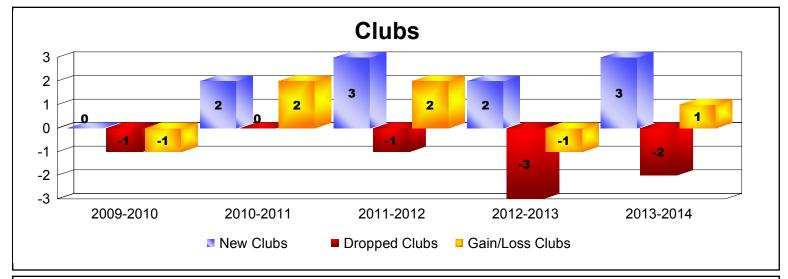
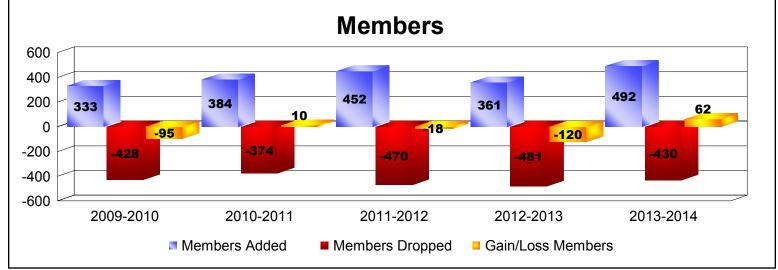
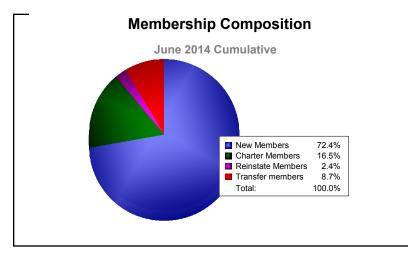
District 108 L

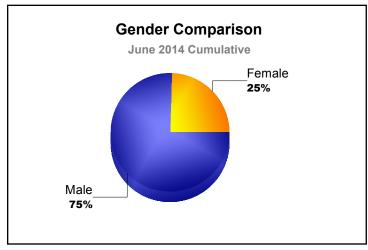
As of June 2014 Cumulative

Year	New Clubs	Dropped Clubs	Gain/ Loss Clubs	New Members	Charter Members	Reinstate Members	Transfer Members	Total Member Added	Total Members Dropped	Gain/ Loss Members
2009-2010	0	-1	-1	297	1	11	24	333	-428	-95
2010-2011	2	0	2	305	55	6	18	384	-374	10
2011-2012	3	-1	2	331	70	34	17	452	-470	-18
2012-2013	2	-3	-1	245	64	20	32	361	-481	-120
2013-2014	3	-2	1	356	81	12	43	492	-430	62
Average	2	-1	1	307	54	17	27	404	-437	-32









MBR0065 Page 1 of 1 9/2/2014 12:29:43PM